← Go to previous page (https://assessmentonline.naac.gov.in/public/index.php/hei/clarification_SSR)

Extended Profile Deviations

Metrics Level Deviations

HEI Name: NATIONAL INSTITUTE FOR EMPOWERMENT OF PERSONS WITH

Assignment Date: 02/05/2018 Num

Number of Clarifications: 62

MULTIPLE DISABILITIES (NIEPMD)

AISHE ID: C-14544 Last Date: 17/05/2018

Metric ID	Deviation Details ar	nd HEI Response				Findings of
1.1.2	Number of certificate/diploma program introduced during the last five years 1.1.2.1. Number of certificate/diploma programs introduced year-wise during the last five years					
	HEI Input : 2016-17	2015-16	2014-15	2013-14	2012-13	
	2	0	0	0	2	
	Attached Document	cs:				4
		cificate/Diploma prog tonline.naac.gov.in/		R/100774/1.1.2_15	19802030_775.xlsx)	
1.1.3	Percentage of participation of full time teachers in various bodies of the Universities/ Autonomous Colleges/ Other Colleges, such as BoS and Academic Council during the last five years 1.1.3.1. Number of teachers participating in various bodies of the Institution, such as BoS and Academic Council year-wise during the last five years HEI Input:					
	2016-17	2015-16	2014-15	2013-14	2012-13	
	18	18	12	12	11	
	Recommended Inpu	ut:				
	2016-17	2015-16	2014-15	2013-14	2012-13	
	0	4	2	0	1	
	Remark : As per supportin Attached Document	_				

1.2.1	Percentage of new Courses introduced out of the total number of courses across all Programs offered during last five years	Upload the the new co
	1.2.1.1. How many new courses are introduced within the last five years	introduced.
	HEI Input: 14	
	Attached Documents :	
	1. Details of the new courses introduced (https://assessmentonline.naac.gov.in/storage/app/hei/SSR/100774/1.2.1_1519802219_775.xlsx)	4
1.3.3	Percentage of students undertaking field projects / internships	Upload inte
	1.3.3.1. Number of students undertaking field projects or internships	certificate / participation
	HEI Input: 108	field project students fo year 2016-1
	DVV suggested Input:	
	HEI clarification Input : No answer change	4
	Recommended Input: 108	
	Remark : As per Supporting Document	
	Attached Documents :	
	1.Institutional data in prescribed format (https://assessmentonline.naac.gov.in/storage/app/hei/SSR/100774/1.3.3_1519802390_775.xlsx)	

1.4.1	Structured feedback received from	Provide 3 of each ca
	1) Students, 2)Teachers, 3)Employers, 4)Alumni and 5)Parents for design and review of syllabus- Semester wise/ year-wise	regarding
	HEI Input :	only.
	A. Any 4 of the above	
	DVV suggested Input :	
	E.None of the above	
		4
	HEI clarification Input:	
	No answer change	
	Recommended Input:	
	A.Any 4 of the above	
	Remark :	
	As per Supporting Document	
	Attached Documents :	
1.4.2	Feedback processes of the institution may be classified as follows:	Upload a
		report of on feedb
	HEI Input: B. Feedback collected, analysed and action has been taken	
	DVV suggested Input :	
	E. Feedback not collected	
	HEI clarification Input :	4
	No answer change	
	December of Alberta	
	Recommended Input: B. Feedback collected, analysed and action has been taken	
	Remark:	
	As per Supporting Document	
	Attached Documents :	

	Average percentage 2.1.1.1. Number years		ther states and cour	_	•	students f states and prescribed	
	HEI Input :					mandatory	
	2016-17	2015-16	2014-15	2013-14	2012-13		
	15	13	12	23	14		
	Attached Document	s:				4	
	1.List of students (c) (https://assessment 2.Institutional data (https://assessment	online.naac.gov.in/s in prescribed forma	storage/app/hei/SSR		•		
2.1.2	Average Enrollment	percentage				Provide A	
	(Average of last five 2.1.2.1. Number		ed year-wise during	the last five years		website or sanctione	
	HEI Input :						
	2016-17	2015-16	2014-15	2013-14	2012-13		
	92	65	112	65	128		
	2.1.2.2. Number	of sanctioned seats	s year-wise during th	he last five years		4	
	2016-17	2015-16	2014-15	2013-14	2012-13		
	291	148	223	151	181		
	Attached Documents : 1.Institutional data in prescribed format						
	(https://assessment	conline.naac.gov.in/	storage/app/hei/SSF	R/100774/2.1.2_151	9828166_775.xlsx)		
2.1.3	Average percentage of seats filled against seats reserved for various categories as per applicable reservation policy during the last five years						
	2.1.3.1. Number of actual students admitted from the reserved categories year-wise during the last five years						
	HEI Input :	ı		ı			
	2016-17	2015-16	2014-15	2013-14	2012-13		
	23	23	28	25	39		
	Attached Documents :					4	
	1.Institutional data in prescribed format (https://assessmentonline.naac.gov.in/storage/app/hei/SSR/100774/2.1.3_1519828868_775.xlsx)						

2.2.3	Percentage of differently abled students (Divyangjan) on rolls	Data mi
	2.2.3.1. Number of differently abled students on rolls	Provide different
	HEI Input:	students disability
		percenta disability
	Recommended Input:	
	Remark : As per supporting document	4
	Attached Documents :	
	1. Institutional data in prescribed format (https://assessmentonline.naac.gov.in/storage/app/hei/SSR/100774/2.2.3_1519828941_775.xlsx)	
2.3.2	Percentage of teachers using ICT for effective teaching with Learning Management Systems (LMS), E-learning resources etc.	Provide teachers
	2.3.2.1. Number of teachers using ICT	
	HEI Input:	
	50	
	Recommended Input : 25	
	Remark :	4
	According to provided list.	
	Attached Documents :	
	1. List of teachers (using ICT for teaching) (https://assessmentonline.naac.gov.in/storage/app/hei/SSR/100774/2.3.2_1519828964_775.xlsx)	
2.3.3	Ratio of students to mentor for academic and stress related issues	Provide
	2.3.3.1. Number of mentors	circular details
	HEI Input:	their all
	Recommended Input:	
	Remark : Provided document is not related.	4
	Attached Documents :	
	1. Year wise list of number of students, full time teachers and students to mentor ratio (https://assessmentonline.naac.gov.in/storage/app/hei/SSR/100774/2.3.3_1519828984_775.xlsx)	

2.4.1	Average percentage Attached Documents		s against sanctioned	d posts during the l	ast five years	Data is supporti
	1.Year wise full time teachers and sanctioned posts for 5 years (https://assessmentonline.naac.gov.in/storage/app/hei/SSR/100774/2.4.1_1519828997_775.xls)					faculties uploade
						4
2.4.2	Average percentage	of full time teacher	s with Ph.D. during	the last five years		Upload certifica
	2.4.2.1. Number	of full time teacher	s with Ph.D. year-w	ise during the last f	ive years	teachers
	HEI Input :					
	2016-17	2015-16	2014-15	2013-14	2012-13	
	4	4	3	2	2	
	Recommended Inpu	t :				
	2016-17	2015-16	2014-15	2013-14	2012-13	4
	1	1	1	1	1	
2.4.3	Remark: As per supporting document. Attached Documents: 1. List of number of full time teachers with PhD and number of full time teachers for 5 years (https://assessmentonline.naac.gov.in/storage/app/hei/SSR/100774/2.4.2_1519829016_775.xlsx) Teaching experience per full time teacher in number of years Attached Documents: 1. List of Teachers including their PAN, designation, dept and experience details					Data is support
	(https://assessment	online.naac.gov.in/s	torage/app/hei/SSR	/100774/2.4.3_151 ⁽	9829028_775.xlsx)	4

2.4.4 Percentage of full time teachers who received awards, recognition, fellowships at State, National, International level from Government, recognised bodies during the last five years

2.4.4.1. Number of full time teachers receiving awards from state /national /international level from Government recognised bodies year-wise during the last five years

Upload E-co / national / Internationa Letter of tea

HEI Input:

2016-17	2015-16	2014-15	2013-14	2012-13
0	0	0	0	2

DVV suggested Input:

2016-17	2015-16	2014-15	2013-14	2012-13
0	0	0	0	0

HEI clarification Input:

2016-17	2015-16	2014-15	2013-14	2012-13
0	0	0	0	0

Recommended Input:

2016-17	2015-16	2014-15	2013-14	2012-13
0	0	0	0	0

Attached Documents:

1.Institutional data in prescribed format

(https://assessmentonline.naac.gov.in/storage/app/hei/SSR/100774/2.4.4_1519829039_775.xlsx)

2.4.5 Average percentage of full time teachers from other States against sanctioned posts during the last five years

2.4.5.1. Number of full time teachers from other states year-wise during the last five years

HEI Input:

2016-17	2015-16	2014-15	2013-14	2012-13
9	9	8	7	7

Attached Documents:

1.List of full time teachers from other state and state from which qualifying degree was obtained (https://assessmentonline.naac.gov.in/storage/app/hei/SSR/100774/2.4.5_1519829050_775.xlsx)

Provide Cop domicile cer Previous degree/Mat HSC certific

4

2.6.3 Average pass percentage of Students

2.6.3.1. Total number of final year students who passed the examination conducted by Institution.

Upload Ann from exami section high pass percen students

HEI Input:

62

2.6.3.2. Total number of final year students who appeared for the examination conducted by the institution

4

HEI Input:

65

Attached Documents:

1.Institutional data in prescribed format (https://assessmentonline.naac.gov.in/storage/app/hei/SSR/100774/2.6.3_1519829072_775.xlsx)

3.1.1 Grants for research projects sponsored by government/non government sources such as industry ,corporate houses, international bodies, endowment, chairs in the institution during the last five years (INR in Lakhs)

As per supp document

3.1.1.1 Total Grants for research projects sponsored by the non-government sources such as industry, corporate houses, international bodies, endowments, Chairs in the institution year-wise during the last five years(INR in Lakhs)

HEI Input:

2016-17	2015-16	2014-15	2013-14	2012-13
8	5	3	13	10

4

DVV suggested Input:

2016-17	2015-16	2014-15	2013-14	2012-13
0	0	0	0	0

HEI clarification Input: No answer change

Recommended Input:

2016-17	2015-16	2014-15	2013-14	2012-13
0	0	0	0	0

Attached Documents:

1.List of project and grant details

(https://assessmentonline.naac.gov.in/storage/app/hei/SSR/100774/3.1.1_1519831626_775.xlsx)

3.1.2	Percentage of teachers recognised as research guides at present	Upload E-				
	3.1.2.1. Number of teachers recognised as research guides	research				
	HEI Input:	affiliating				
	Attached Documents :					
	1. Institutional data in prescribed format (https://assessmentonline.naac.gov.in/storage/app/hei/SSR/100774/3.1.2_1519816607_775.xlsx)	4				
3.1.3	Number of research projects per teacher funded, by government and non-government agencies, during the last five year	As per su				
	3.1.3.1. Number of research projects funded by government and non-government agencies during the last five years					
	HEI Input:					
	DVV suggested Input : 0	4				
	HEI clarification Input : No answer change					
	Recommended Input:					
	Attached Documents :					
	1.List of research projects and funding details (https://assessmentonline.naac.gov.in/storage/app/hei/SSR/100774/3.1.3_1519831651_775.xlsx)					
3.3.3	Number of Ph.D.s awarded per teacher during the last five years	Upload P				
	3.3.3.1. How many Ph.Ds awarded within last five years	letter/no				
	HEI Input:					
	Attached Documents :					
	1.List of PhD scholars and their details like name of the guide , title of thesis, year of award etc (https://assessmentonline.naac.gov.in/storage/app/hei/SSR/100774/3.3.3_1519832308_775.xlsx)	4				

3.3.4 Number of research papers per teacher in the Journals notified on UGC website during the last Provide We five years redirects to webpage pu 3.3.4.1. Number of research papers in the Journals notified on UGC website during the last UGC notifie five years **HEI Input:** 2016-17 2015-16 2014-15 2013-14 2012-13 20 10 06 06 10 Recommended Input: 2016-17 2015-16 2014-15 2013-14 2012-13 0 0 0 0 0 Remark: Journals are not found in UGC approved journal list. Attached Documents: 1. List of research papers by title, author, department, name and year of publication (https://assessmentonline.naac.gov.in/storage/app/hei/SSR/100774/3.3.4_1519832280_775.xlsx) 3.3.5 Number of books and chapters in edited volumes/books published and papers in Provide E-c national/international conference proceedings per teacher during the last five years page of boo /papers pub 3.3.5.1. Total number of books and chapters in edited volumes / books published, and papers in national/international conference-proceedings year-wise during the last five years HEI Input: 2016-17 2015-16 2014-15 2013-14 2012-13 50 60 46 22 26 Recommended Input: 2016-17 2015-16 2014-15 2013-14 2012-13 0 1 1 1 1 Remark: Supporting documents are not proper. Attached Documents:

1. List books and chapters in edited volumes / books published

(https://assessmentonline.naac.gov.in/storage/app/hei/SSR/100774/3.3.5_1519832268_775.xlsx)

3.4.2 Number of awards and recognition received for extension activities from Government /recognised bodies during the last five years

Provide e-co award letter

3.4.2.1. Total number of awards and recognition received for extension activities from Government /recognised bodies year-wise during the last five years

HEI Input:

2016-17	2015-16	2014-15	2013-14	2012-13
0	0	0	0	3

Recommended Input:

2016-17	2015-16	2014-15	2013-14	2012-13
0	0	0	0	1

Remark:

Last 5 years data can be considered.

Attached Documents:

1. Number of awards for extension activities in last 5 years (https://assessmentonline.naac.gov.in/storage/app/hei/SSR/100774/3.4.2_1519832254_775.xlsx)

3.4.4 Average percentage of students participating in extension activities with Government Organisations, Non-Government Organisations and programs such as Swachh Bharat, Aids Awareness, Gender Issue, etc. during the last five years

Upload year reports any organized.

3.4.4.1. Total number of students participating in extension activities with Government Organisations, Non-Government Organisations and programs such as Swachh Bharat, Aids Awareness, Gender Issue, etc. year-wise during the last five years

HEI Input:

2016-17	2015-16	2014-15	2013-14	2012-13
92	65	112	65	128

Attached Documents:

1.Average percentage of students participating in extension activities with Govt. or NGO etc. (https://assessmentonline.naac.gov.in/storage/app/hei/SSR/100774/3.4.4_1519834406_775.xlsx)

3.5.1	Number of linkages for faculty exchange, student exchange, internship, field trip, on-the-job training, research, etc during the last five years							
	3.5.1.1. Number of linkages for faculty exchange, student exchange, internship, field trip, on- the-job training, research, etc year-wise during the last five years							
	HEI Input :							
	2016-17	2015-16	2014-15	2013-14	2012-13			
	3	5	2	1	0	4		
	Attached Documents	:						
	1.Number of Collabor (https://assessmento				.19832203_775.xlsx)			
3.5.2	Number of functional MoUs with institutions of National/ International importance, Other Institutions, Industries, Corporate houses etc., during the last five years (only functional MoUs with ongoing activities to be considered) 3.5.2.1. Number of functional MoUs with institutions of national, international importance, other universities, industries, corporate houses etc. year-wise during the last five years (only functional MoUs with ongoing activities to be considered)							
	HEI Input :							
	2016-17	2015-16	2014-15	2013-14	2012-13			
	3	5	2	1	0	4		
	Attached Documents :							
	1.Details of functional MoUs with institutions of national, international importance,other universities etc. during the last five years (https://assessmentonline.naac.gov.in/storage/app/hei/SSR/100774/3.5.2_1519832188_775.xlsx)							
4.1.3	Percentage of classrooms and seminar halls with ICT - enabled facilities such as smart class, LMS, etc							
	4.1.3.1. Number of classrooms and seminar halls with ICT facilities							
	HEI Input:							
	Attached Documents :							
	1. Number of classrooms and seminar halls with ICT enabled facilities (https://assessmentonline.naac.gov.in/storage/app/hei/SSR/100774/4.1.3_1519812219_775.xlsx)							

	Average percentage of budget allocation, excluding salary for infrastructure augmentation during the last five years. 4.1.4.1. Budget allocation for infrastructure augmentation, excluding salary year-wise during the last five years (INR in Lakhs)						
	HEI Input :	2045.46	2014.15	2042.44	2042.42	duly certifie chartered a	
	2016-17	2015-16	2014-15	2013-14	2012-13		
	841	151	432	414	117	4	
	Attached Documents 1.Details of budget a (https://assessment)	allocation, excluding		•	.9812835_775.xlsx)	4	
4.2.4	Average annual expenditure for purchase of books and journals during the last five years (INR in Lakhs) 4.2.4.1. Annual expenditure for purchase of books and journals year-wise during the last five years (INR in Lakhs) HEI Input:						
	2016-17	2015-16	2014-15	2013-14	2012-13		
	3.9	11	15.3	6.2	6.4		
	3.9 Attached Documents 1.Details of annual e (https://assessment)	s: expenditure for pure	chase of books and	journals during the	last five years	4	
4.2.6	Attached Documents 1.Details of annual e (https://assessment	expenditure for pure online.naac.gov.in/s	chase of books and j storage/app/hei/SSF	journals during the R/100774/4.2.4_151	last five years 9810495_775.xlsx)	Upload supp	
4.2.6	Attached Documents 1.Details of annual e (https://assessment) Percentage per day 4.2.6.1. Average HEI Input:	expenditure for pure conline.naac.gov.in/s usage of library by number of teacher	chase of books and g storage/app/hei/SSF teachers and studer	journals during the R/100774/4.2.4_151	last five years 9810495_775.xlsx)	Upload supp	

4.3.3	Available bandwidth	of internet connect	tion in the Institution	(Lease line)		Upload late leased line indicating	
	HEI Input : 5-20 MBPS					speed.	
	Attached Documents	s:					
	1.Details of available (https://assessment				.9811902_775.xlsx)	4	
4.3.4	Facilities for e-conte System (LCS)	nt development suc	ch as Media Centre, l	Recording facility, L	ecture Capturing	As per sup document	
	HEI Input : Yes						
	DVV suggested Ir No	nput :					
	HEI clarification I No	nput :				4	
	Recommended Input : No						
	Attached Documents :						
	1.Facilities for e-content development such as Media Centre, Recording facility,LCS (https://assessmentonline.naac.gov.in/storage/app/hei/SSR/100774/4.3.4_1519810742_775.xlsx)						
4.4.1	Average Expenditure incurred on maintenance of physical facilities and academic support facilities excluding salary component, as a percentage during the last five years 4.4.1.1. Expenditure incurred on maintenance of physical facilities and academic support						
	facilities excluding s	alary component ye	ear-wise during the i	ast five years (INK	in Lakns)	academic s	
	HEI Input : 2016-17	2015-16	2014-15	2013-14	2012-13	by Charted	
	865	852	635	492	325		
	Attached Documents	:				4	
	1.Details about assignment	ned budget and ex					

5.1.1 Average percentage of students benefited by scholarships and freeships provided by the Government during the last five years

upload sanc for scholars

5.1.1.1. Number of students benefited by scholarships and freeships provided by the Government year-wise during the last five years

HEI Input:

2016-17	2015-16	2014-15	2013-14	2012-13
06	06	06	14	13

DVV suggested Input:

2016-17	2015-16	2014-15	2013-14	2012-13
06	04	06	9	13

HEI clarification Input:

2016-17	2015-16	2014-15	2013-14	2012-13
06	04	06	9	13

Recommended Input:

recommenaca inpa	• •			
2016-17	2015-16	2014-15	2013-14	2012-13
06	04	06	9	13

Attached Documents:

1. Average percentage of students benefited by scholarships and freeships provided by the Government during the last five years

(https://assessmentonline.naac.gov.in/storage/app/hei/SSR/100774/5.1.1_1519800182_775.xlsx)

5.1.2 Average percentage of students benefited by scholarships, freeships, etc. provided by the institution besides government schemes during the last five years

5.1.2.1. Total number of students benefited by scholarships, freeships, etc provided by the institution besides government schemes year-wise during the last five years

Data misma Upload copy certificate o scholarship by various a

HEI Input:

2016-17	2015-16	2014-15	2013-14	2012-13
28	12	14	34	50

Recommended Input:

2016-17	2015-16	2014-15	2013-14	2012-13
0	0	0	0	0

Remark:

As per HEI's Response.

Attached Documents:

1. Number of students benefited by scholarships and freeships besides government schemes in last 5 years

(https://assessmentonline.naac.gov.in/storage/app/hei/SSR/100774/5.1.2_1519800618_775.xlsx)

5.1.3	Number of capability enhancement and development schemes –	Provide s documen
	1. For competitive examinations	
	2. Career counselling	
	3. Soft skill development	
	4. Remedial coaching	
	5. Language lab	
	6. Bridge courses	
	7. Yoga and meditation	4
	8. Personal Counselling	
	HEI Input : A. 7 or more of the above	
	DVV suggested Input : E. 3 or less of the above	
	HEI clarification Input : No answer change	
	Recommended Input : E. 3 or less of the above	
	Attached Documents :	
5.1.6	The institution has a transparent mechanism for timely redressal of student grievances including sexual harassment and ragging cases	As per su
	HEI Input : Yes	
	DVV suggested Input : No	
	HEI clarification Input : Yes	4
	Recommended Input : Yes	
	Attached Documents :	
	1.Details of student grievances including sexual harassment and ragging cases (https://assessmentonline.naac.gov.in/storage/app/hei/SSR/100774/5.1.6_1519829375_775.xlsx)	

	5.2.1.1. Number	r of outgoing student	ts placed year-wise	during the last five	years	of Plac		
	HEI Input :							
	2016-17	2015-16	2014-15	2013-14	2012-13			
	0	0	11	14	31			
	Attached Documents :							
	1.Details of student placement during the last five years (https://assessmentonline.naac.gov.in/storage/app/hei/SSR/100774/5.2.1_1519834613_775.xlsx)							
5.2.2		ent progression to hig			tch)	Upload data fo studer prescr		
		rs: progression to highed tonline.naac.gov.in/s		./100774/5.2.2_151	9830972_775.xlsx)	4		
5.2.3	Average percentage of students qualifying in State/ National/ International level examinations during the last five years (eg: NET/ SLET/ GATE/ GMAT/ CAT/ GRE/ TOEFL/ Civil Services/State government examinations) 5.2.3.1. Number of students qualifying in state/ national/ international level examinations (eg: JAM/CLAT/NET/ SLET/ GATE/ GMAT/CAT/GRE/							
	TOEFL/ CivilServices/ State government examinations) year wise during last five years							
	HEI Input :	<u> </u>						
	2016-17	2015-16	2014-15	2013-14	2012-13	4		
	1	2	1	2	1			
	5.2.3.2. Number of students who have appeared for the exams year-wise during the last five years							
		or stadents who ha						
		o stadente mile na						
	years	2015-16	2014-15	2013-14	2012-13			
	years HEI Input:		2014-15	2013-14	2012-13			
	years HEI Input: 2016-17	2015-16						

DVV Clarification History 5.3.1 Number of awards/medals for outstanding performance in sports/cultural activities at national / Upload e-co international level (award for a team event should be counted as one) during the last five years. award letter certificates. 5.3.1.1. Number of awards/medals for outstanding performance in sports/cultural activities at national/international level (award for a team event should be counted as one) year-wise during the last five years HEI Input: 2016-17 2015-16 2014-15 2013-14 2012-13 0 0 03 03 03 DVV suggested Input: 2015-16 2014-15 2016-17 2013-14 2012-13 0 0 0 0 0 **HEI** clarification Input: 2016-17 2015-16 2014-15 2013-14 2012-13 0 0 01 12 02 Recommended Input: 2016-17 2015-16 2014-15 2013-14 2012-13 0 0 01 12 02 Attached Documents: 1. Number of awards/medals for outstanding performance in sports/cultural activities at national/international level during the last five years (https://assessmentonline.naac.gov.in/storage/app/hei/SSR/100774/5.3.1_1519831955_775.xlsx) 5.3.3 Average number of sports and cultural activities/ competitions organised at the institution level per year 5.3.3.1. Number of sports and cultural activities / competitions organised at the institution level year-wise during the last five years activities HEI Input: 2016-17 2015-16 2014-15 2013-14 2012-13 3 3 3 3 3

Attached Documents:

1. Number of sports and cultural activities / competitions organised per year (https://assessmentonline.naac.gov.in/storage/app/hei/SSR/100774/5.3.3_1519832819_775.xlsx)

Provide Rep event. •Prov of circular/b indicating s

	Alumni contribution during the last five years(INR in Lakhs)					
	HEI Input : <1 Lakh					certificat
	Attached Documents :					
	1.Alumni association audited statements (https://assessmentonline.naac.gov.in/storage/app/hei/SSR/100774/5.4.2_1519834804_775.xlsx)					
5.4.3	Number of Alumni Association / Chapters meetings held during the last five years					Upload c
	5.4.3.1. Number of Alumni Association /Chapters meetings held year-wise during the last five years					/ meetin
	HEI Input :					
	2016-17	2015-16	2014-15	2013-14	2012-13	
	0	1	1	0	0	
	Attached Documents :					4
	1.Number of Alumn	ıi Association / Char	oters meetings cond storage/app/hei/SSI	_	-	
					,	
6.2.3	Implementation of o	e-governance in are	eas of operation			1 -
6.2.3	Implementation of o	d Development	eas of operation		,	1 -
6.2.3	Implementation of of 1. Planning and 2. Administrati 3. Finance and	d Development ion I Accounts			,	1 -
6.2.3	Implementation of of 1. Planning and 2. Administrati 3. Finance and	d Development ion I Accounts mission and Support			,	1 -
6.2.3	Implementation of of the second secon	d Development ion I Accounts mission and Support			,	1 -
6.2.3	Implementation of of 1. Planning and 2. Administrati 3. Finance and 4. Student Adr 5. Examination	d Development ion I Accounts mission and Support				1 -
6.2.3	Implementation of of the second secon	d Development ion I Accounts mission and Support n oove				1 -
6.2.3	Implementation of of the second state of the s	d Development fon I Accounts mission and Support n pove nput:				1 -
6.2.3	Implementation of a 1. Planning and 2. Administrati 3. Finance and 4. Student Adr 5. Examination HEI Input: A. All 5 of the ab Recommended In E. Any 1 of the a	d Development on I Accounts mission and Support ove nput:				1 -
6.2.3	Implementation of a 1. Planning and 2. Administrati 3. Finance and 4. Student Adr 5. Examination HEI Input: A. All 5 of the ab Recommended In E. Any 1 of the a Remark: As per HEI's Ans Attached Document	d Development ion I Accounts mission and Support n oove nput: above wer ts:		eration Planning and		Upload o

6.3.2 Average percentage of teachers provided with financial support to attend conferences/workshops and towards membership fee of professional bodies during the last five years

6.3.2.1. Number of teachers provided with financial support to attend conferences / workshops and towards membership fee of professional bodies year-wise during the last five

Upload copy order for fin support & U budget exp statement e signed by C

HEI Input:

2016-17	2015-16	2014-15	2013-14	2012-13
17	17	17	17	17

Recommended Input:

2016-17	2015-16	2014-15	2013-14	2012-13
0	0	0	0	0

Remark:

Incomplete information.

Attached Documents:

1. Details of teachers provided with financial support to attend conferences, workshops etc. during the last five years

(https://assessmentonline.naac.gov.in/storage/app/hei/SSR/100774/6.3.2_1519839417_775.xlsx)

6.3.3 Average number of professional development /administrative training programs organized by the institution for teaching and non teaching staff during the last five years

6.3.3.1. Total number of professional development / administrative training programs organized by the Institution for teaching and non teaching staff year-wise during the last five years

Data misma Upload copy /brochure o program.

HEI Input:

2016-17	2015-16	2014-15	2013-14	2012-13
326	64	140	192	59

Recommended Input:

2016-17	2015-16	2014-15	2013-14	2012-13
6	9	8	3	1

Remark:

organized by the institution

Attached Documents:

1. Details of professional development / administrative training programs organized by the Institution for teaching and non teaching staff (https://assessmentonline.naac.gov.in/storage/app/hei/SSR/100774/6.3.3_1519840356_775.xlsx)

6.3.4 Average percentage of teachers attending professional development programs viz., Orientation Data misma Program, Refresher Course, Short Term Course, Faculty Development Program during the last five Provide E-c certificate o years program att 6.3.4.1. Total number of teachers attending professional development programs, viz., teacher Orientation Program, Refresher Course, Short Term Course, Faculty Development Programs yearwise during the last five years **HEI Input:** 2016-17 2015-16 2014-15 2013-14 2012-13 17 17 17 16 16 Attached Documents: 1.Details of teachers attending professional development programs during the last five years (https://assessmentonline.naac.gov.in/storage/app/hei/SSR/100774/6.3.4_1519839620_775.xlsx) 6.5.3 Average number of quality initiatives by IQAC for promoting quality culture per year Upload rele highlighting 6.5.3.1. Number of quality initiatives by IQAC for promoting quality year-wise for the last five quality initia years Provide Cop circular/rep **HEI Input:** letter/broch event 2015-16 2014-15 2012-13 2016-17 2013-14 2 0 0 0 0 Attached Documents: 1. Number of quality initiatives by IQAC per year for promoting quality culture (https://assessmentonline.naac.gov.in/storage/app/hei/SSR/100774/6.5.3_1519838761_775.xlsx) 6.5.4 Quality assurance initiatives of the institution include: Provide Con report of Ac 1. Regular meeting of Internal Quality Assurance Cell (IQAC); timely submission of Annual Administrati Quality Assurance Report (AQAR) to NAAC; Feedback collected, analysed and used for (AAA) & e-C improvements the accredit certification 2. Academic Administrative Audit (AAA) and initiation of follow up action 3. Participation in NIRF 4. ISO Certification 5. NBA or any other quality audit **HEI Input:** B. Any 3 of the above Attached Documents: 1. Details of Quality assurance initiatives of the institution (https://assessmentonline.naac.gov.in/storage/app/hei/SSR/100774/6.5.4_1519837710_775.xlsx)

7.1.1 Number of gender equity promotion programs organized by the institution during the last five Provide sup documents. mismatch. 7.1.1.1. Number of gender equity promotion programs organized by the institution year-wise during the last five years **HEI Input:** 2016-17 2015-16 2014-15 2013-14 2012-13 2 2 2 2 2 DVV suggested Input: 2016-17 2015-16 2014-15 2013-14 2012-13 0 0 0 0 0 HEI clarification Input: No answer change Recommended Input: 2016-17 2015-16 2014-15 2013-14 2012-13 0 0 0 0 0 Attached Documents: 1.List of gender equity promotion programs organized by the institution (https://assessmentonline.naac.gov.in/storage/app/hei/SSR/100774/7.1.1_1519826337_775.xlsx) 7.1.3 Alternate Energy initiatives such as: Provide Pro support of e 1. Percentage of annual power requirement of the Institution met by the renewable energy sources (Inv sources 7.1.3.1. Annual power requirement met by the renewable energy sources (in KWH) **HEI Input:** 100 7.1.3.2. Total annual power requirement (in KWH) **HEI Input:** 600000 Attached Documents:

1.Details of power requirement of the Institution met by renewable energy sources

(https://assessmentonline.naac.gov.in/storage/app/hei/SSR/100774/7.1.3 1519820037 775.xlsx)

7.1.4 Percentage of annual lighting power requirements met through LED bulbs Provide Gre report 7.1.4.1. Annual lighting power requirement met through LED bulbs (in KWH) **HEI Input:** 7944 7.1.4.2. Annual lighting power requirement (in KWH) **HEI Input:** 165864 Attached Documents: 1.Details of lighting power requirements met through LED bulbs (https://assessmentonline.naac.gov.in/storage/app/hei/SSR/100774/7.1.4_1519820140_775.xlsx) 7.1.8 Average percentage expenditure on green initiatives and waste management excluding salary Provide the component during the last five years 7.1.8.1. Total expenditure on green initiatives and waste management excluding salary component year-wise during the last five years(INR in Lakhs) **HEI Input:** 2016-17 2015-16 2014-15 2013-14 2012-13 Finance Offi 9 15 21 14 11 Attached Documents:

> 1. Details of expenditure on green initiatives and waste management during the last five years (https://assessmentonline.naac.gov.in/storage/app/hei/SSR/100774/7.1.8_1519820637_775.xlsx)

extract of a statement s towards exp on green ini and waste managemen certified by accountant

7.1.9	Differently abled (Divyangjan) Friendliness Resources available in the institution:	•Provide
	1. Physical facilities	videos •F
	2. Provision for lift	geotagge
		videos •F
	3. Ramp / Rails	and invo
	4. Braille Software/facilities	order/AM
	5. Rest Rooms	of facility
	6. Scribes for examination	
	7. Special skill development for differently abled students	
	8. Any other similar facility (Specify)	
		4
	HEI Input:	
	A. 7 and more of the above	
	Recommended Input:	
	E. None of the above	
	Remark:	
	Supporting document dosen't have information related to this.	
	Attached Documents :	
	1.Resources available in the institution for Divyangjan (https://assessmentonline.naac.gov.in/storage/app/hei/SSR/100774/7.1.9_1519819781_775.xlsx)	
7.1.12	Code of conduct handbook exists for students, teachers, governing body, administration including Vice Chancellor / Director / Principal /Officials and support staff	Upload V the relev documer
	vice charactery i inicipal / Officials and support scali	Institutio
	HEI Input:	
	Yes	
	DVV suggested Input :	
	No No	4
	HEI clarification Input :	
	No answer change	
		1
	Recommended Input :	
	Recommended Input : No	

7.1.13	Display of core values in the institution and on its website	Link of the website of h
	HEI Input : Yes	
	DVV suggested Input : No	
	HEI clarification Input : Yes	4
	Recommended Input : No	
	Attached Documents :	
7.1.14	The institution plans and organizes appropriate activities to increase consciousness about national identities and symbols; Fundamental Duties and Rights of Indian citizens and other constitutional obligations	Provide Cop circular/bro report of su
	HEI Input : Yes	
	Attached Documents :	
	1.Details of activities organized to increase consciousness about national identities and symbols (https://assessmentonline.naac.gov.in/storage/app/hei/SSR/100774/7.1.14_1519825560_775.xlsx)	4
7.1.16	The institution functioning is as per professional code of prescribed / suggested by statutory bodies / regulatory authorities for different professions	Provide We HEI website Professiona
	HEI Input : Yes	prescribed I body
	DVV suggested Input : No	
	HEI clarification Input : No answer change	4
	Recommended Input : No	

7.1.17	Number of activities conducted for promotion of universal values (Truth, Righteous conduct, Love, Non-Violence and peace); national values, human values, national integration, communal harmony and social cohesion as well as for observance of fundamental duties during the last five years	Provide Act celebrations reports & Li photos and
	HEI Input : 7	activities/e\
	Attached Documents :	
	1.List of activities conducted for promotion of universal values (https://assessmentonline.naac.gov.in/storage/app/hei/SSR/100774/7.1.17_1519827587_775.xlsx)	

Copyright © 2017 naac.gov.in (http://www.naac.gov.in/). All rights reserved.

Go to previous page (https://assessmentonline.naac.gov.in/public/index.php/hei/clarification_SSR)

Extended Profile Deviations

Metrics Level Deviations

HEI Name : NATIONAL INSTITUTE FOR EMPOWERMENT OF PERSONS WITH


Request Date : 23/05/2018

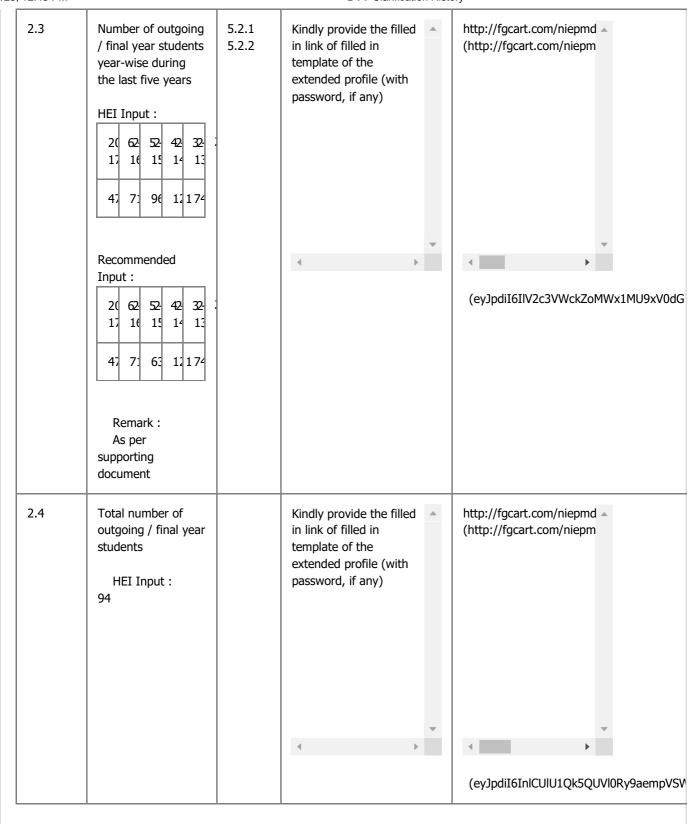
Number of Clarifications: 18

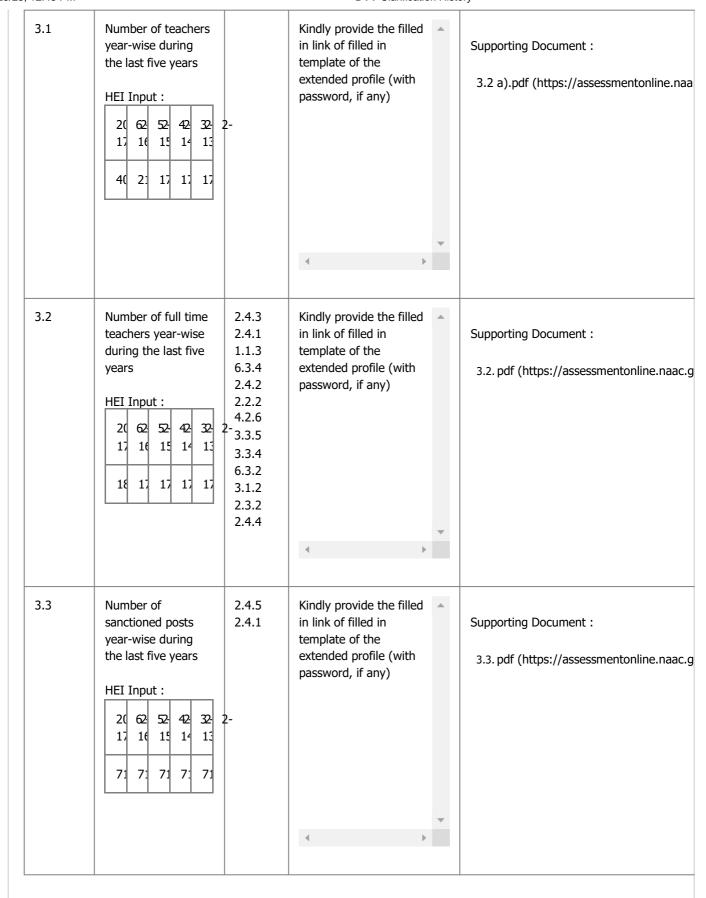
EMPOWERMENT OF PERSONS WITH MULTIPLE DISABILITIES (NIEPMD)

AISHE ID: C-14544 Response Date: 07/06/2018

Extended ID	Deviation Details and HEI Response	Affected Metrics	Findings of DVV	Response of HEI
1.1	Number of courses offered by the institution across all programs during the last five years HEI Input:	1.2.1	Kindly provide the filled in link of filled in template of the extended profile (with password, if any)	http://fgcart.com/niepmd (http://fgcart.com/niepm
			▼	Supporting Document :
				1.1.pdf (https://assessmentonline.naac.g
1.2	Number of self- financed Programs offered by college HEI Input: 0		Kindly provide the filled in link of filled in template of the extended profile (with password, if any)	Our institute is a Central Government Autonomous body and fully funded by Department of Empowerment of Persons with Multiple Disabilities, Ministry of Social justice & Empowerment, Govt. of India.
			*	*
				(eyJpdiI6ImQwcWx5RnZHZ1JMOHdudHN
1.3	Number of new programmes introduced in the college during the last five years HEI Input:		Kindly provide the filled in link of filled in template of the extended profile (with password, if any)	Supporting Document : 1.3.pdf (https://assessmentonline.naac.g
			▼	







			DVV Clarification riist	<u> </u>
3.4	Total experience of full-time teachers HEI Input: 246 years	2.4.3	Kindly provide the filled in link of filled in template of the extended profile (with password, if any)	Supporting Document : 3.4.pdf (https://assessmentonline.naac.g
3.5	Number of teachers recognized as guides during the last five years HEI Input: 6 Recommended Input: 5 Remark: As per 3.1.2	3.3.3	Kindly provide the filled in link of filled in template of the extended profile (with password, if any)	Supporting Document : 3.5.pdf (https://assessmentonline.naac.g
3.6	Number of full time teachers worked in the institution during the last 5 years HEI Input: 18	3.1.3	Kindly provide the filled in link of filled in template of the extended profile (with password, if any)	Supporting Document : 3.6.pdf (https://assessmentonline.naac.g

12.431 101			DVV Clarification 1	<u> </u>
4.1	Total number of classrooms and seminar halls HEI Input: 19	4.1.3	Kindly provide the filled in link of filled in template of the extended profile (with password, if any)	Supporting Document : 4.1.pdf (https://assessmentonline.naad
4.2	Total Expenditure excluding salary year-wise during the last five years (INR in Lakhs) HEI Input: 20 62 52 42 32 17 16 15 14 13 10 15 807 49 2 35	4.4.1 4.1.4 7.1.8	Kindly provide the filled in link of filled in template of the extended profile (with password, if any)	Supporting Document : 4.2.pdf (https://assessmentonline.naad
4.3	Number of computers HEI Input: 70	4.3.2	Kindly provide the filled in link of filled in template of the extended profile (with password, if any)	Supporting Document : 4.3.pdf (https://assessmentonline.naad

23/23, 12.43 1 101		DVV Clarification i lis	lory
4.4	Unit cost of education including the salary component(INR in Lakhs) HEI Input: 628.14 Recommended Input: 0 Remark: Supporting document is missing.	Kindly provide the filled in link of filled in template of the extended profile (with password, if any)	NIEPMD receives grant from Department of Empowerment of Persons with Disabilities for its mandate and objectives. NIEPMD having a National Mandate and Human resource development in the field of rehabilitation of persons with multiple disabilities is one its objectives. Therefore, to arrive the unit cost of
4.5	Unit cost of education excluding the salary component(INR in Lakhs) HEI Input: 471.23 Recommended Input: 0 Remark: Supporting document is missing.	Kindly provide the filled in link of filled in template of the extended profile (with password, if any)	NIEPMD receives grant from Department of Empowerment of Persons with Disabilities for its mandate and objectives. NIEPMD having a National Mandate and Human resource development in the field of rehabilitation of persons with multiple disabilities is one its objectives. Therefore, to arrive the unit cost of (eyJpdiI6IkdwZi84SmRZQ3ltaWVXSk84M

Copyright © 2017 naac.gov.in (http://www.naac.gov.in/). All rights reserved.

Opted Out Metrices

List of Excluded Metrices

2 Teaching-learning and Evaluation : Weightage (350)

2.4 Teacher Profile and Quality: Weightage (80)

Ref No	Details of Metric	weightage
2.4.4	Percentage of full time teachers who received awards, recognition	15
	fellowships at State, National, International level from Government,	
	recognised bodies during the last five years	
	(Metric Type: Derived, Question Type: QN, Evaluation: By DVV,	
	Nature :Value)	

3 Research, Innovations and Extension: Weightage (120)

3.1 Resource Mobilization for Research : Weightage (10)

Ref No	Details of Metric	weightage
	Grants for research projects sponsored by government/non- government sources such as industry ,corporate houses, international bodies, endowment, chairs in the institution during the last five years (INR in Lakhs) (Metric Type : Derived , Question Type : QN , Evaluation : By DVV , Nature : Value)	
	Number of research projects per teacher funded, by government and non-government agencies, during the last five year (Metric Type: Derived, Question Type: QN, Evaluation: By DVV, Nature: Value)	4

3.2 Innovation Ecosystem: Weightage (10)

Ref No	Details of Metric	weightage
	Number of workshops/seminars conducted on Intellectual Property Rights (IPR) and Industry-Academia Innovative practices during the last five years (Metric Type: Derived, Question Type: QN, Evaluation: By DVV, Nature: Value)	

3.3 Research Publications and Awards : Weightage (20)

Ref No	Details of Metric	weightage
3.3.3	Number of Ph.D.s awarded per teacher during the last five years	4
	(Metric Type: Derived, Question Type: QN, Evaluation: By DVV	,
	Nature : Value)	

4 Infrastructure and Learning Resources: Weightage (100)

4.2 Library as a Learning Resource : Weightage (20)

Ref	Potoilo of Motrio	weightage
No	Details of Metric	
4.2.5	Availability of remote access to e-resources of the library	1
	(Metric Type: Direct, Question Type: QN, Evaluation: By DVV,	
	Nature : Y/N)	

4.3 IT Infrastructure: Weightage (30)

Ref No	Details of Metric	weightage
	Facilities for e-content development such as Media Centre, Recording facility, Lecture Capturing System (LCS)	
	(Metric Type : Direct , Question Type : QN , Evaluation : By DVV , Nature : Y/N)	

5 Student Support and Progression : Weightage (130)

5.1 Student Support: Weightage (50)

Ref No	Details of Metric	weightage
5.1.5	Average percentage of students benefited by Vocational Education	5
	and Training (VET) during the last five years	
	(Metric Type: Derived, Question Type: QN, Evaluation: By DVV,	
	Nature :Value)	

6 Governance, Leadership and Management : Weightage (100)

6.2 Strategy Development and Deployment : Weightage (10)

Ref No	Details of Metric	weightage
	Implementation of e-governance in areas of operation Planning and Development Administration Finance and Accounts Student Admission and Support Examination (Metric Type: Direct, Question Type: QN, Evaluation: By DVV, Nature: MC)	

6.4 Financial Management and Resource Mobilization : Weightage (20)

Ref No	Details of Metric	weightage
6.4.2	Funds / Grants received from non-government bodies, individuals,	8
	Philanthropists during the last five years (not covered in Criterion III)	
	(INR in Lakhs)	
	(Metric Type: Derived, Question Type: QN, Evaluation: By DVV,	
	Nature : Value)	

Copyright © 2017 naac.gov.in (http://www.naac.gov.in/). All rights reserved.