

Developting Social Communication



A Home Based Activity Profile....

Department of Special Education

National Institute for Empowerment of Persons with Multiple Disabilities (Divyangjan) (NIEPMD)

Ministry of Social Justice & Empowerment, Govt.of India Email: niepmd@gmail.com Website: www.niepmd.tn.nic.in





Parent child Relationship - A Foundation to learning

Here.... Environment (Home) acts as a playground for Learning!

During the early 2yrs of age, Attachment with parents plays a vital role.

A Responsive parenting can be the best predictor of academic and emotional development.

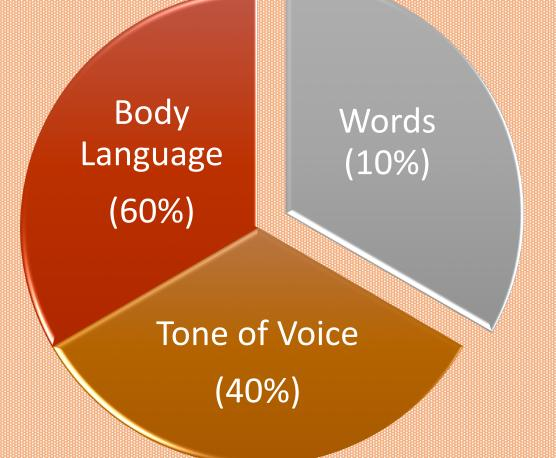
Hence, Enabling Parents as a Co-Teacher/Co-Therapist at home..!


Rapport with the child...

• Facial expressions acts as a cue for emotions expressed to the child with any social individual including parents....

• The way your message is conveyed...










✓ Face to face communication is a mandate!

But, don't force eye contact !! We are not training for compliance !


✓ Bring the object closer to your face while teaching the child so that your facial expressions are observed too!





Place Colorful stickers around face to highlight the eyes or use masks which allow the child to focus at your eyes.

Peek-a-boo!



Visual cues- Cue cards which contains pictures to show the child. Eg: Sit up, Eyes on the speaker



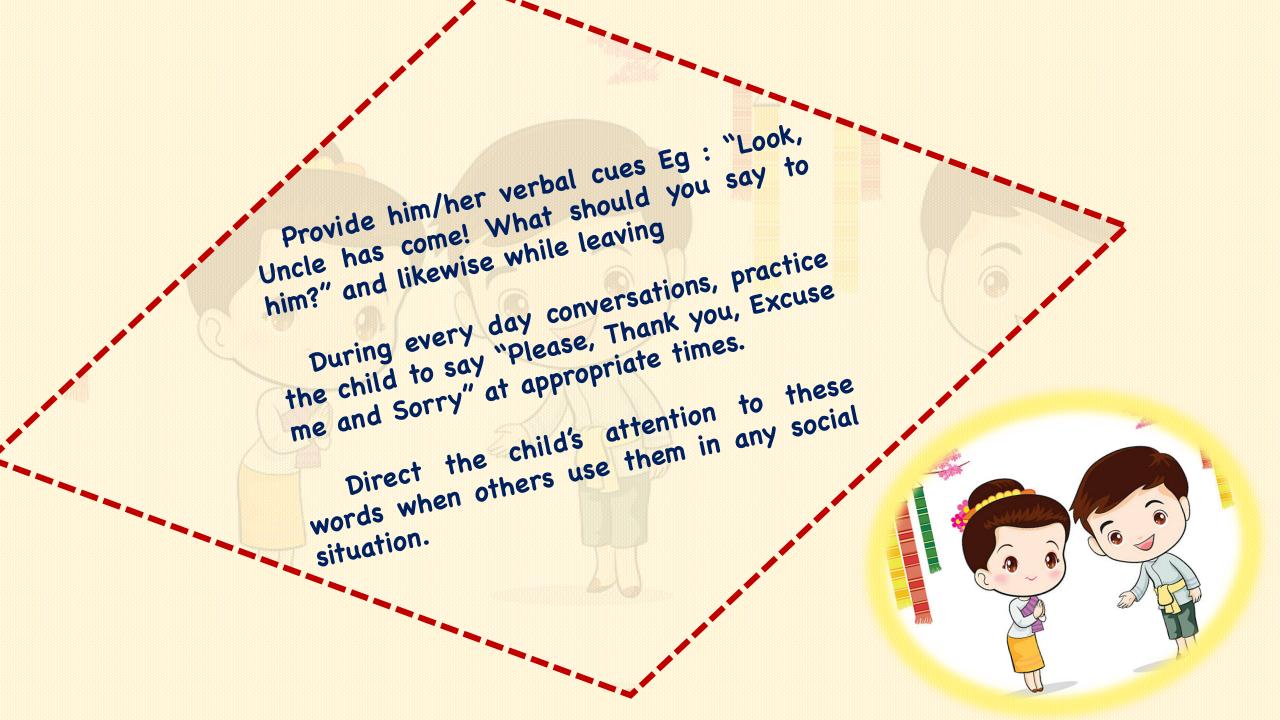
>Use picture books to teach and read together with the child.

>Story books improve shared reading promoting "Joint attention" of the child.

Scrap books to paste recent events and narrate about it together looking at the photos/images pasted.



- · Also to say "bye-bye" when that person leaves the place.
- Encourage the child by holding his/her hand to help doing the appropriate gesture.



Stepping into Play.... Social Games

Use simple toys at home Eg. Blocks

Form a group to play at home with the child where each of you take a set of blocks to build it and each one narrates about what is built at the end.

Provide Choices!



In-between create needs to communicate and Make the child say/ask for it and reinforce the same.







Use colorful balls to play where each of you takes turn to put into the basket kept in a distance and who completes it first.



Motor activities can also be included with a social group using traditional Indian games.


Also using materials at home Eg. Motor Obstacle course played in your verandah or backyard.

This also can be made with different types of shapes drawn on the floor and asking the child to perform the motor activities.

Eg. Jump in the circle, Jump to square, walk on ladder, crawl under the chair and so on.

While playing social games, Skip the child's turn or deliberately do a mistake which creates a need for the child to ask for their turn or communicate.

Know the strengths / Talents of the child and keep encouraging him and with others. Praise them for their efforts.




Taking Turns.....

Teach the child the aspect of "sharing" by encouraging the child's siblings to share play materials with him/her.

Sensitize the child to the aspect of "waiting for turns" in everyday activities and play.

During meal time, make him/her sit with other family members and wait for their turn to be served. Reinforce them for waiting!



Sharing Materials....

While playing, ask for the toy which he/she plays and give back them after you playing with it. Praise them for sharing the toy with you.

Similarly make them share the toys with their siblings and make them "please and thank" for the appropriate behaviors during the play.

Teach the child to request/ask permission to use the belongings of others.









Be flexible and appreciate the efforts of the child for doing the task. Allow the child to do as much as he/she can do.

Try to involve them in your daily works to assist you and communicate while doing. Children love to help adults!

Every dark cloud has a silver lining....

